

Experience for you!

"Technology market leader and pioneer for innovations, at the same time down-to-earth with responsibility towards society and environment that's our goal." Prof. Dr. Sebastian Bauer

We could start by telling you about Sebastian Bauer, who founded a copper forge in the German town of Schrobenhausen some 200 years ago. We could then move on to how his workshop prospered and developed to a leading construction company for specialist foundation engineering. The story would continue to the mid 20th century, when innovation and the drive for perfection prompted Bauer to develop and build their own high-quality and high-performance machinery.

And it still wouldn't end in the 21st century, Bauer now family-run in the seventh generation and meanwhile a globally operating group with more than 100 branches and subsidiaries operating in the fields of special foundation engineering (Bauer Spezialtiefbau), in manufacturing of foundation equipment (Bauer Maschinen) and focusing on products and services in the fields of water, energy, mineral resources and environmental technology (Bauer Resources).

But we think what really matters about us and to our customers is this: We are a strong partner with face and values, we are down to earth, and we are dedicated to perfection in everything we touch.



1790 Foundation as a copper forge in Schrobenhausen, Germany



1928 Well drilling in Bavaria, Germany



1958 Invention of the ground anchor by Dr.-Ing. K.H. Bauer



1976 First hydraulic rotary drill rig BAUER BG 7



1984 First diaphragm wall trench cutter BC 30

More than machines: Competent consulting

Quality is not an act, it is a habit.

Of the thousands of machines Bauer Maschinen has built since production started in the 1970's with the first rotary drill rig BG 7, many of them are still in operation all over the world – in Siberia as well as in the desert. State of the art technology developed end-to-end by our inhouse engineers and full machine tests prior to delivery are one side of the coin. Bauer Maschinen can serve any customer need with the most comprehensive product portfolio.

The other side is project-specific consulting by highly trained experts, with a focus on your special requirements.

- Quality and experience in specialist foundation engineering
- Global operation local contacts in over 70 countries
- Reliability in technology, service
- Customized solutions
- On-site support over entire machine service life



1980's Start of international equipment sales



2001 Bauer Maschinen established as independent company within the Bauer Group



2006 Stock market launch of BAUER AG, directed by Prof. Thomas Bauer



2011 Introduction of BG ValueLine and BG PremiumLine



2014 With EEP Bauer sets new standards for efficiency

3

The BG ValueLine

Perfection is achieved when there is nothing left to take away.

You are drilling uncased deep boreholes stabilized by drilling fluid, or cased boreholes either with installing casings by the rotary drive or by a hydraulic casing oscillator? If Kelly drilling is your task, then the BG ValueLine is your solution. The machines of the ValueLine are specifically adapted to no other purpose than Kelly drilling - and that perfectly.



	BG 26 BT 70	BG 28 BT 70	
Max. drilling diameter	2,500 mm	2,500 mm	
Max. drilling depth	77 m	77 m	
Torque	264 kNm	280 kNm	
Engine power*	280 kW	280 kW	
Max. height	25.1 m	25.1 m	
Weight w/o drill string	68 t	70 t	

* depending on emission standard

- Long mast for more drilling depthLarge drill axis for big diameters
- Well balanced concept for high productivity and economic operation
- Optimized hydraulic system for high dynamic performance
- Easy handling, easy maintenance
- Variable transport concept



BG 30 BT 80	BG 36 BT 90	BG 42 BT 110
2,500 mm	3,000 mm	3,000 mm
87 m	115 m	115 m
300 kNm	355 kNm	420 kNm
310 kW	345 kW	405 kW
26.9 m	33.3 m	33.3 m
91 t	127 t	140 t

BG 42 ValueLine

The rotary drilling rig BG 42 ValueLine BT 110



Cased Kelly



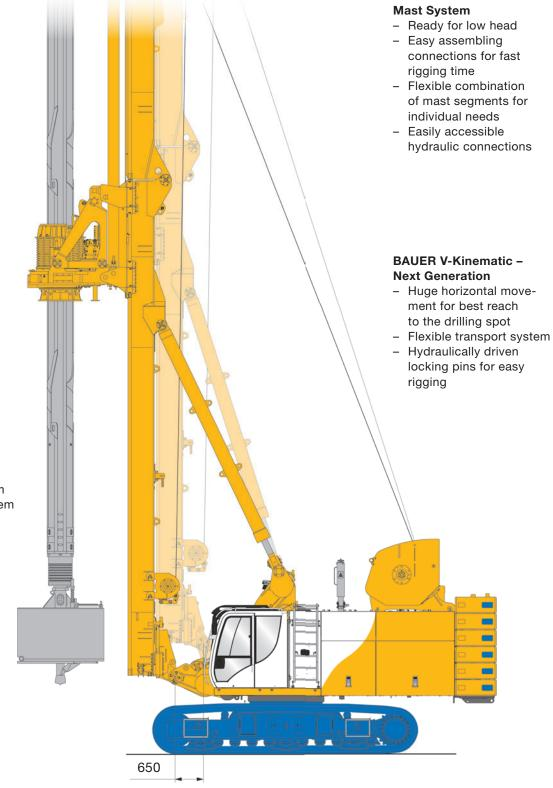
Cased Kelly Drilling Installation with Oscillator

Rotary drive	אחא	420 K		
Torque (nominal) at 320 bar	420 KM			
Speed of rotation (max.)	30 rpm			
Mast system				
Effective crowd force for pushing down the tool	345	5 kN		
Effective crowd force for pulling casings		5 kN		
Crowd stroke		0 mm		
Mast inclination backward / forward / lateral	,	5° / 5°		
Main winch – single layer	,	. , .		
Winch classification	M6 / I	L3 / T5		
Line pull (1st layer), effective	410) kN		
Rope diameter	38 mm			
Line speed (max.)	57 n	n/min		
Auxiliary winch				
Line pull (1st layer), effective	100) kN		
Rope diameter	20 mm			
Line speed (max.)	55 m/min			
Base carrier	BT	110		
Engine	Volvo TAD 13	Volvo TAD 13		
Rated output ISO 3046-1	345 kW @ 1,900 rpm	405 kW @ 1,900 rpm		
Engine conforms to				
EEC 97/68 EC		Stage V		
EPA/CARB	ORA	Tier 4 final		
GB2089 1-2014	Stage III			
Diesel tank / AdBlue tank capacity	970 I / –	970 / 70		
Ambient air temperature (at full power) up to	45	°C		
Sound pressure level in cabin (EN 16228, Annex B)	LP _A 80	D dB(A)		
Sound power level (2000/14/EC and EN 16228, Annex B)	LW _A 11	0 dB(A)		
Undercarriage	UW	/ 125		
Crawler type	E	37		
Traction force, effective	780 kN			
Overall width of crawlers (retracted / extended)	3,380 mm / 4,780 mm			
Width of track shoes	800	mm		

Applications – Recommended Rig Configurations Allround Allround – BV **Deep Drilling** Low Headroom UW 125 with Undercarriage UW 125 UW 125 UW 125 **BV** connector Counterweight 29.4 t 29.4 t 34.3 t 24.5 t Mast extension 2.3 m 2.3 m 5.4 m without upper mast Operating weight* 128 t 128 t 133 t 117 t Max. Kelly bar length ("A") 23.85 m 23.85 m 26.85 m 9.75 m 80 m x 3.0 m 80 m x 3.0 m 92 m x 3.0 m 26 m x 3.0 m Max. depth x diameter 32 m x 3.0 m 100 m x 2.5 m 100 m x 2.5 m 115 m x 2.0 m Attachment of casing drive adapter yes yes yes yes Attachment of casing oscillator BV 1500 to BV 2000 no no no

* without Kelly

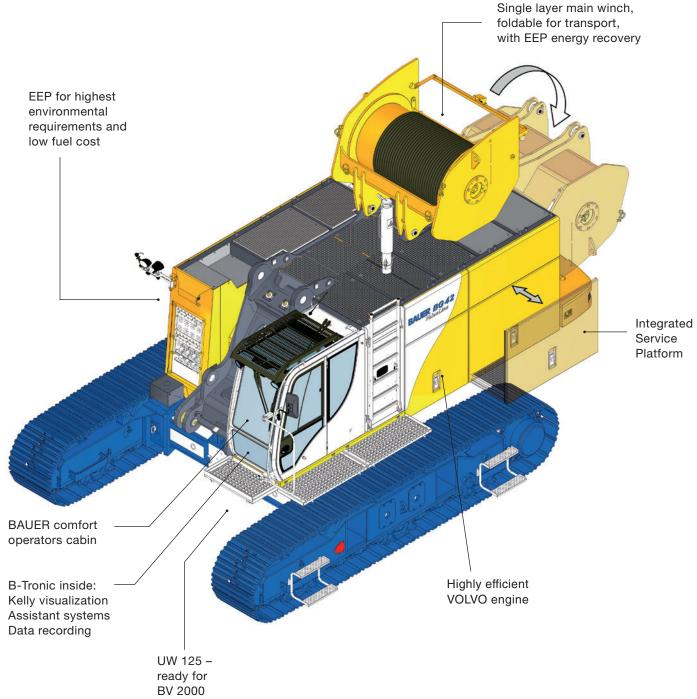
BG 42 Spotlights ValueLine



Rotary Head

- Very robust rotary headBauer Kelly
- damping system
 NEW Kelly system
 560 mm 3-fold,
 4-fold, 5-fold at
 full torque

The ALL-NEW BT 110



9

Spotlights



Kelly Drilling

Kelly drilling is the most versatile drilling method. Telescopic Kelly bars (3-fold, 4-fold, 5-fold) can reach a high depth. The quickly exchangeable tools can adapt to the varying soil conditions in the different soil layers.

Bauer provides all high quality Kelly bars and high performance drilling tools.

The KDK is normally equipped purely with the trigger plate.



Cased Kelly Drilling

If the soil is not very stable or if there is ground water or if jobsites require it e.g. for secant pile wall, then the BG also can drive the casings.

- To do this method, the BG just has to be equipped with
- a cardan joint below the KDK,
- the casing drive adapter for the required diameter. Bauer offers manually or automated locking casing drive adapters.

You flexibly adapt it to the BG only when you need it.



Cased Kelly Drilling with Casing Oscillator (BV)

To drive extremely big diameter casings or do very deep casings, an oscillator (BV) can be attached to the BG.*

The casings are firstly driven by the KDK, and when the KDK comes to the limit, the BV takes over.

- To do this method, the BG just has to be equipped with
- a cardan joint below the KDK,
- the casing drive adapter for the required diameter,
- a BV with the correct reduction insert for the required diameter.

You flexibly adapt it to the BG only when you need it.

* The BG has to be pre-equipped for BV operation



One-Stop Shop

We offer the rig itself, components for the different methods as well as Kelly bars and the appropriate drilling tools. Suppling wear parts and providing customer service rounds up the complete system solution for your success. **B-Tronic**

BG 42

ValueLine

The BAUER B-Tronic system allows completion of contruction tasks in a reliable and accurate manner, even under extreme operating conditions.

- The high-resolution touchscreen display ensures excellent user-friendliness.
- The display can be optimally adapted to the operating situation and the amount of light present by changing the brightness level, the color scheme and the day/night mode.
- The main parameters such as pump pressure, torque and drilling depths can be viewed at a glance.





Assist!

- Kelly visualization
- Kelly drilling assistant
- Spoil discharge assistant
- Adaptive Kelly speed assistant (optional)



Operate!

- B-Tronic display
- Remote control for rigging process
- Operators cabin with streamline concept



Manage!

- WEB BGM online portal:
- Fleet management system
- Fuel consumption recording
- Production data recording



- Reduction of fuel consumption by up to 30%
- Increased productivity through improved efficiency
- Significantly reduced noise levels
- Tried and proven suitability for practical application
- Optimized parallel operation of main and auxiliary consumers



Base carrier, Fig. A

Standard

- Undercarriage UW 125
- Removable counterweight
- Engine diagnostic system
- Walkway at the side and in front of the cabin
- Rear view camera
- Electric refuelling pump
- Multigrade hydraulic oil
- Bauer comfort operator's cab with roof guard (FOPS compliant), Fig. B
- On-board lighting set
- Air conditioning system
- Radio with CD, MP3 and USB
- Lashing lugs on crawler units
- Comfort handling package (central lubrication system)
- Assistance system
- Guard rails on top of upper carriage
- Integrated service platform, Fig. C

BG attachment

Standard

- Bauer V-type kinematic system
- Inverted crowd cylinder
- Crowd speed fast and slow mode
- Swivel for main rope
- Pivoted anchor point for main rope and auxiliary rope
- Transport supports for upper and lower mast sections
- Crowd cylinder stroke 8,500 mm
- Drill axis 1,550 mm
- Mast extension 2.3 m

Optional

- Air compressor 1,000 l/min, 12 bar
- Hydraulic powered electric generator (230 V AC, 13 kW)
- Vise attachment
- Arctic kit
- Cab space heater with automatic timer
- Remote Control Basic for rigging
- Foldable guard rails on top of upper carriage
- Hydraulic locking device for support trestle
- Bauer service tool kit
- Quick-release couplings for removable crawler side frames

Optional

- Swivel for auxiliary rope
- Mast extension 5.4 m
- Upper Kelly guide
- Add-on kit for casing oscillator usage up to BV 2000
- Low-headroom package
- Predrill CFA package



KDK rotary drive, Fig. D

Standard

- Integrated Kelly damping system
- Wear pads of base sled exchangeable without removal of the rotary drive
- Exchangeable Kelly drive adapter assembly KA 802/560
- Exchangeable Kelly drive keys
- Quick-release couplers on hydraulic hoses
- Transport supports
- Trigger plate
- Lifting sling set for rotary drive

Main winch, Fig. E

Standard

- Hydraulically controlled freewheeling
- Automatic rope tensioning facility
- Swivel alignment function
- Depth sensing device on main rope
- Electronic load measuring
- Overload detection system

- Winch drum with special grooving
- Pin connection
- Transparent ring for easy oil check
- Camera for main winch surveillance
- Single layer operation down to 115 m
- Foldable for transport

Measuring and control equipment

Standard

- Bauer B-Tronic incl. integrated diagnostic capability, Fig. F
- Display of fault messages as plain text
- Mast inclination measurement on x/y axes (digital/analog display)
- Automatic vertical alignment of mast
- Optical mast inclination monitoring system
- Spoil discharge assistant
- Hydraulic load sensing on auxiliary winch
- Speed sensing device on KDK
- Hoist limit switch on main and auxiliary winch

Optional

- Remote transmission of rig data (DTR-module)
- Electronic load sensing on auxiliary rope



Optional

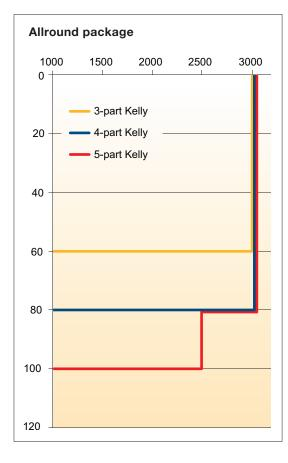
- Cardanic joint
- Torque multiplier BTM 720 K (torque 500 kNm)

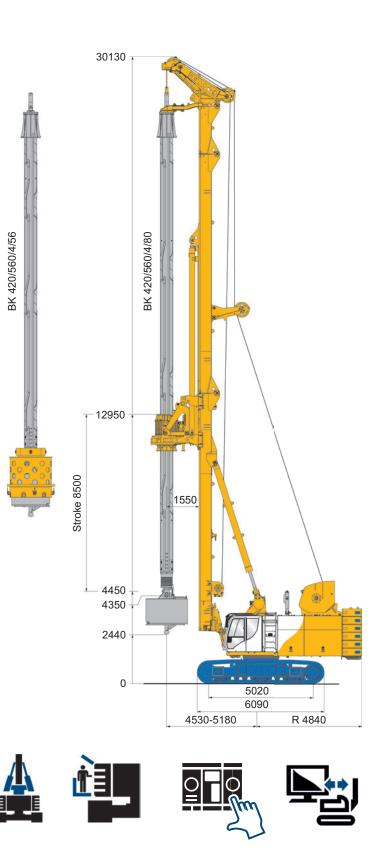
Performance data

Undercarriage	UW 125
Drill axis	1,550 mm
Counterweight	29.4 t
Mast extension	2.3 m
Operating weight*	148 t
Horizontal reach	650 mm
Cylinder stroke	8,500 mm
Max. Kelly bar length ("A")	23.85 m
Max. depth x diameter	80 m x 3.0 m
	100 m x 2.5 m
BV type	n/a

* incl. Kelly BK 420/560/4/80, without tool







BG 42 ValueLine

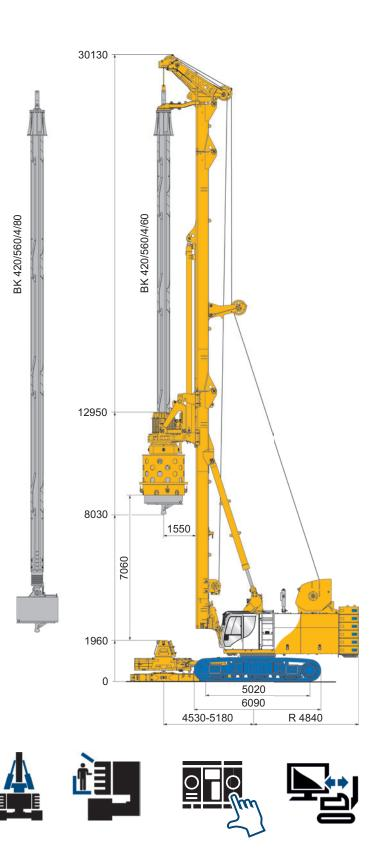
Performance data

Undercarriage	UW 125 with BV connector
Drill axis	1,550 mm
Counterweight	29.4 t
Mast extension	2.3 m
Operating weight*	144 t
Horizontal reach	650 mm
Cylinder stroke	8,500 mm
Max. Kelly bar length ('	'A") 23.85 m
Max. depth x diameter	80 m x 3.0 m
	100 m x 2.5 m
BV type	BV 1500 to BV 2000

* incl. Kelly BK 420/560/4/60, without tool, without BV



Allround package with BV option						
10 0 -	00	1500	2000	2500	300	0
20 -		4-par	t Kelly t Kelly t Kelly			
40 -						
60 -						
80 -				_		
100 -						
120 -						

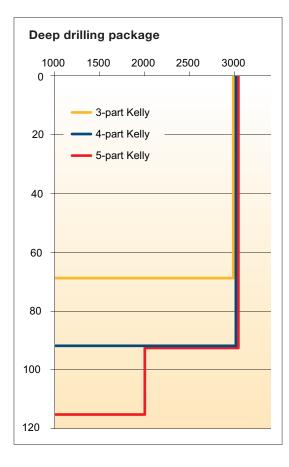


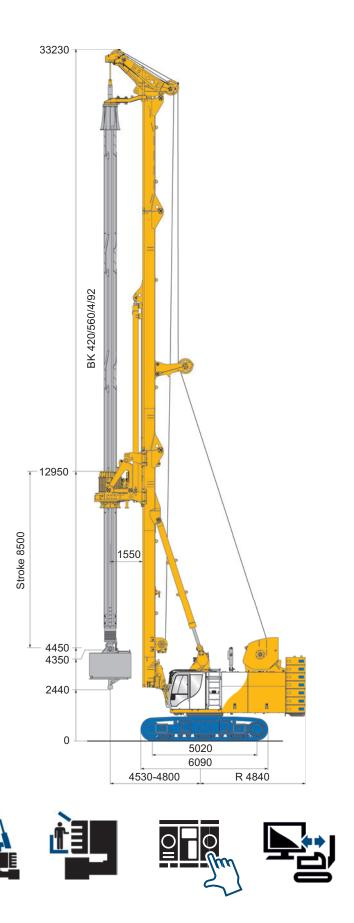
Performance data

Undercarriage	UW 125
Drill axis	1,550 mm
Counterweight	34.3 t
Mast extension	5.4 m
Operating weight*	156 t
Horizontal reach	294 mm
Cylinder stroke	8,500 mm
Max. Kelly bar length ("A")	26.85 m
Max. depth x diameter	92 m x 3.0 m
	115 m x 2.0 m
BV type	n/a

* incl. Kelly BK 420/560/4/92, without tool



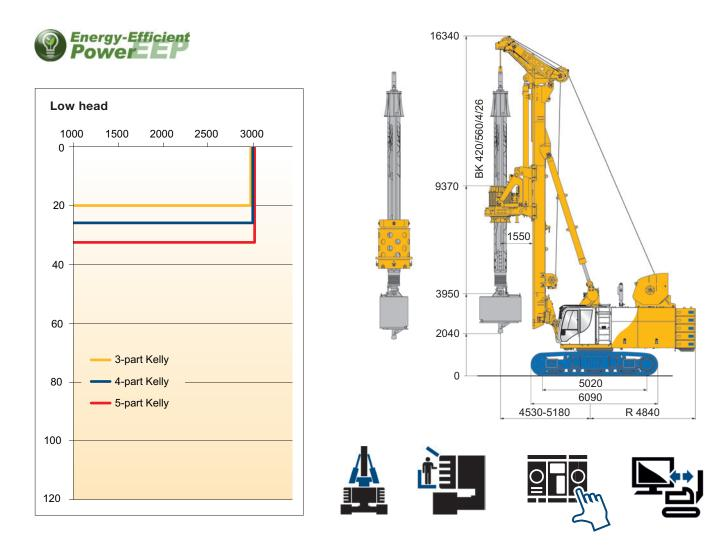




Performance data

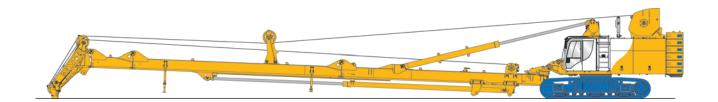
Undercarriage	UW 125
Dill axis	1,550 mm
Counterweight	24.5 t
Mast extension	without upper mast
Operating weight*	126 t
Horizontal reach	650 mm
Cylinder stroke	5,200 mm
Max. Kelly bar length ("A")	9.75 m
Max. depth x diameter	30 m x 3.0 m
BV type	n/a

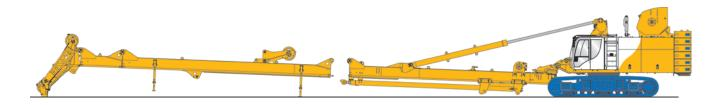
* incl. Kelly BK 420/560/4/26, without tool

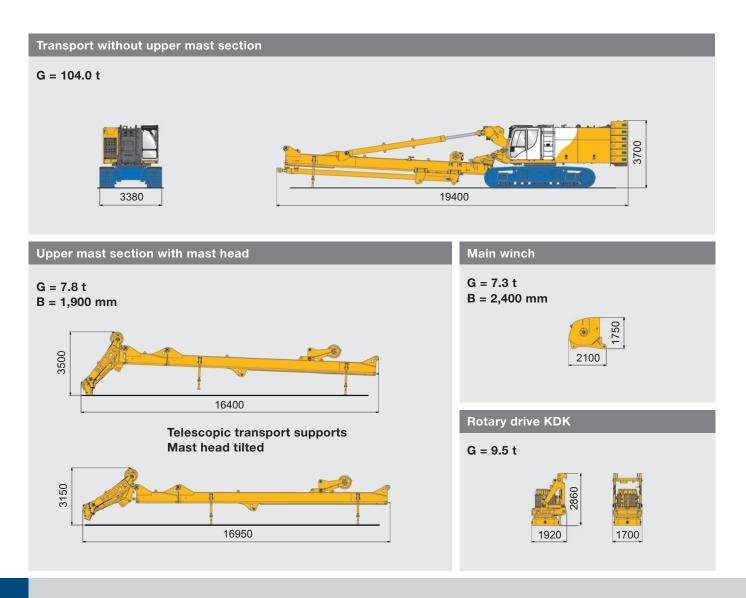





 \mathbf{G} = Weight \mathbf{B} = Width, overall Weights shown are approximate values; optional equipment may change the overall weight and dimensions.















Service



ValueLine





Equipment

Training

International Service Hotline +800 1000 1200* (freecall) +49 8252 97-2888 BMA-Service@bauer.de

* Where available







BAUER Maschinen GmbH BAUER-Strasse 1 86529 Schrobenhausen Germany Tel.: +49 8252 97-0 bma@bauer.de www.bauer.de

Design developments and process improvements may require the specification and materials to be updated and changed without prior notice or liability. Illustrations may include optional equipment and not show all possible configurations. These and the technical data are provided as indicative information only, with any errors and misprints reserved.